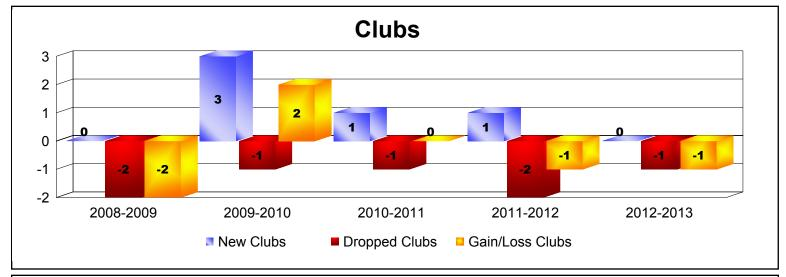
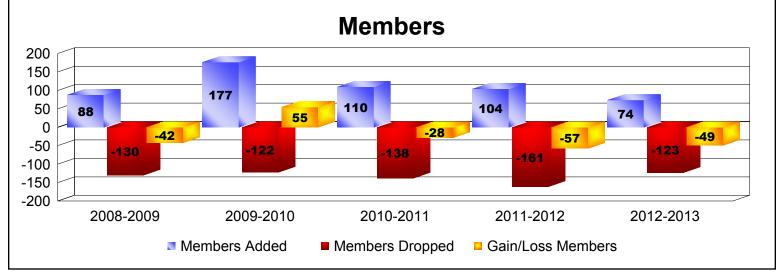
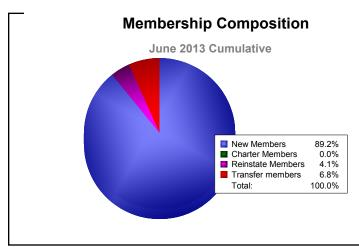
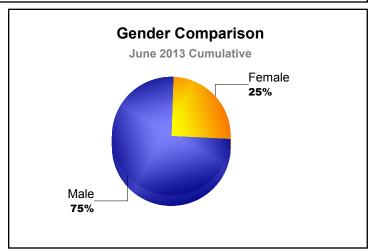
District 5 SW As of June 2013 Cumulative

Year	New Clubs	Dropped Clubs	Gain/ Loss Clubs	New Members	Charter Members	Reinstate Members	Transfer Members	Total Member Added	Total Members Dropped	Gain/ Loss Members
2008-2009	0	-2	-2	84	0	3	1	88	-130	-42
2009-2010	3	-1	2	90	80	2	5	177	-122	55
2010-2011	1	-1	0	76	27	6	1	110	-138	-28
2011-2012	1	-2	-1	64	34	4	2	104	-161	-57
2012-2013	0	-1	-1	66	0	3	5	74	-123	-49
Average	1	-1	0	76	28	4	3	111	-135	-24









MBR0065 Page 1 of 1 9/12/2013 11:21:10AM